Triac Constant Current LED Driver

Triac

- Dimming interface: Triac/ELV, AC Push-Dim
- Apply to leading edge/trailing edge Triac dimmers and dimming system
- PWM digital dimming, no alter LED color rending index
- 1 channel constant current output, configurable current via DIP switch
- Over-heat / Over-load / Short circuit protection, recover automatically
- Full protective plastic case
- Suitable for indoor LED lighting application
- 5 Year, 50,000hr warranty

















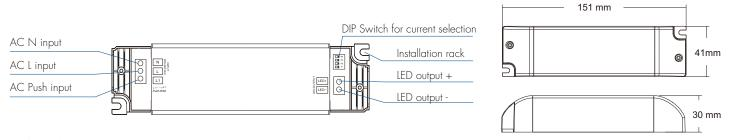




Applications

- Suitable for downlight, spotlight and decorative applications.
- Office / Commercial / Domestic Lighting, Hotels, Classrooms, Warehouse, Health care, Retail and Display.
- Use for retrofit upgrades & new luminaire designs.

Mechanical Structures and Installations



Technical Parameters

	Output Voltage	10-45VDC
	Output Current	150-700mA
	Output Power	Max. 15W
Output	Max Output Voltage	48VDC
	Dimming Range	0~100%
	PWM Frequency	2000Hz
	Current Accuracy	±6%
	Input Voltage Range	200~240VAC
	Frequency Range	50/60Hz
	Efficiency	>80%/220VAC
Input	Alternating Current	0.15A/220VAC
	Inrush Current	Cold start 16A at 230VAC
	Leakage Current	< 0.5mA/230VAC
	No Load Power	< 1W
	Over Load Power	When O/P voltage exceed its range, O/P current declines, auto recovers when the load is reduced.
Protection	Short Circuit	Shut down automatically if short circuit occurs, auto recovers.
	Over Temperature	Intelligently adjust or turn off the output current if the PCB temp > 100°C, auto recovers.
	Woking Temperature	-30°C~55°C
	T-case Max	70°C
	Working Humidity	20%~90%RH, non-condensing
Environment	Storage Temp/Humidity	-40°C~80°C,10%~95%RH
	Temperature Coefficient	±0.03%/°C (0·50%)
	Vibration Resistance	10-500Hz, 2G, 6min/cycle, X,Y,Z axes/2min
	IP Rating	IP20
	Security Specifications	IEC/EN61347-1, IEC/EN61347-2-13
	Withstand Voltage	I/P-O/P: 3750VAC
C (1 0EMC	Insulation Resistance	I/P-O/P: 100MΩ/500VDC/25°C/70%RH
Safety&EMC	EMC Emission	EN55015, EN61000-3-2 Class C, IEC61000-3-3
	EMC Immunity	EN61000-4-2.3.4.5.6.8.11, EN61547
	Certications	CE, EMC

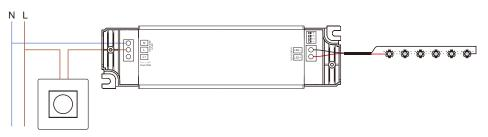
LED Current Selection:

1234						
Output Voltage	9-45V	9-45V	9-45V	9-45V	9-43V	9-38V
Output Current	150mA	200mA	250mA	300mA	350mA	400mA
Output Power	1.35-6.75W	1.8-9W	2.25-11.25W	2.7-13.5W	3.15-15.05W	3.6-15.2W

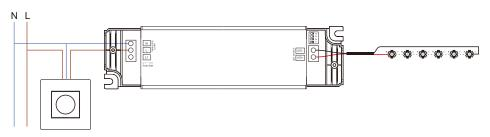
	1234						
	Output Voltage	9-33V	9-30V	9-27V	9-25V	9-23V	9-22V
	Output Current	450mA	500mA	550mA	600mA	650mA	700mA
	Output Power	4.05-14.85W	4.5-15W	4.95-14.85W	5.4-15 W	5.85-14.95 W	6.3-15.4 W

Wiring Diagram

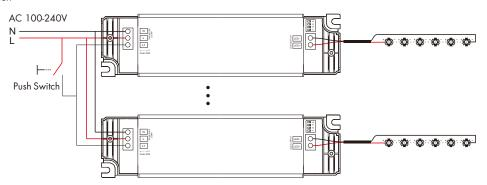
• Connect Triac dimmer(no Neutral wire)



• Connect Triac dimmer(with Neutral wire)



• Connect AC Push switch



Triac Dimming Input

While connected with a Triac dimmer, such as Lutrom, Clipsal, Dynalite dimmer, different Triac dimmers from different suppliers may have different minimum dimming levels which the driver can not be dimmed below. To dim to 1%, please make sure the dimmer supports 1% minimum dimming level.

AC Push-Dim input

The provided AC Push-Dim interface allows for a simple dimming method using commercially available non-latchin (momentary) wall switchs.

• Short press:

Turn on or off light.

• Long press (1-6s):

Press and hold to step-less dimming,

With every other long press, the light level goes to the opposite direction.

• Dimming memory:

Light returns to the previous dimming level when switched off and on again, even at power failure.

• Synchronization:

If more than one LED driver are connected to the same push switch, do a long press for more than 10s, then the system is synchronized and all lights in the group dim up to 100%.

This means there is no need for any additional synchrony wire in larger installations.

We recommend the number of LED drivers connected to a push switch does not exceed $25\ \mathrm{pieces}$,

The maximum length of the wires from push to LED driver should be no more than 20 meters.

Dimming Curve

